IRRADIATING SET WITH UV DIODES AND MICROPROCESSOR SYSTEM OF AUTOMATIC DOSE CONTROL

Roman G. Bolshin¹, Nadezhga P. Kondratieva^{2*}, and Maria G. Krasnolutskaya¹

¹ NOU DPO UNIC Omega ² IzhGSKhA, Izhevsk * E-mail: aep_isha@mail.ru

ABSTRACT

The article describes the development and testing of an irradiating set with UV diodes for presowing treatment of conifer seeds equipped with an original microprocessor system of automatic dose adjustment for maintenance of the required dose of UV irradiation.

Keywords: microprocessor system, automatic dose adjustment, UV irradiation of seeds, conifers, UV diodes, UV irradiation dose

1. INTRODUCTION

Human impact on the environment is not always positive and it has become necessary to develop and to take special measures for the preservation of the Earth biological resources including conifers. At the end of 1993, the Convention on Biological Diversity came into force. The main provisions of the Convention are reflected in the Russian programmes "Biological Diversity of Russian Forests" (1995) and "The Forests of Russia" (1997). For implementation of these programmes, the Forest Code was adopted in 2006 which states that only certified seeds should be used for forest regeneration [1–3].

Among all methods of activation of seed growth processes, we selected pre-sowing treatment since this method is based on natural mechanisms and therefore does not cause harm to human health and is relatively cheap. Besides, the analysis of literature has shown that treatment of seeds of agricultural plants with UV irradiation (UVI) produces positive results, consisting of increase of germinability and decrease of seeds consumption as well as even sprouts [4–7].

The most widely used sources of radiation for UVI are environmentally-dangerous low and highpressure mercury lamps and capabilities of UVI using contemporary UV diodes (UVD), including using programming logical controllers, for maintenance of required dose of UVI has been insufficiently studied. This mainly relates to UVI of conifer seeds¹, especially Picea fennica.

It is known that the mechanism of UV radiation interaction with seeds provides significant acceleration of synthesis of functional substances by activating phenolic metabolism in plant cells [10]. Therefore, the studies of forest land capacity increase thanks to increasing of germinability of seeds by means of pre-sowing UVI of tree and bush seeds have large scientific and practical perspective. In the meantime, specific doses of UVI have regional nature to some extent since the changes occurring inside plant cells under UV radiation depend on the type of tissue, stage of development of biological entities, its genotype, breeding stock as well as duration of irradiation. Only low doses of UVI accelerate synthesis of ferments causing free-radical reactions [11].

¹ Conifers collect dust 30 times better than aspen and 12 times better than birch and extract 2 times more phytoncides than hardwoods. Therefore, it is more appropriate to use conifers for urban greening since they are evergreen, undemanding, more long-life than hardwoods and keep their decorative properties throughout the year [8–10].

Technical parameters	Parameter value	
Wavelength range, nm	395–400	
Lens type	spherical	
Body type	SMD3528	
Radiant flux, mW	10	
Diode voltage, V	3.0–3.4	
Diode current, mA, less	15	
Dimensions, mm	$3.5 \times 2.8 \times 1.9$	

Table 1. Technical Specifications of UV Diode




Fig 1. Location (a), fixing and soldering (b), switched on state (c) and dimensions (d) of UV diodes of the irradiating set

The effect of UV radiation on seeds of Picea fennica is studied insufficiently. Therefore, development of environmentally-friendly (mercury-free) UV irradiating set based on UVD with microprocessor system of automatic control (MSAC) of UVI dose for pre-sowing treatment of seeds of this conifer is a relevant objective. Consequently, the goal of this work was the development of such irradiating set allowing to define the most efficient dose of UVI in terms of Picea seed germinability.

For this purpose, the following tasks were formulated: 1) to develop an UVD-based UV irradiating set with UVI dose MSAC; 2) to test this set to determine its efficiency for pre-sowing treatment of seeds of Picea fennica.

2. THE MAIN PART

In the studies by prof. D.A. Korepanov and his post-graduates regarding increase of germinability of the seeds of decorative crops, the *LH26-FS/ BLB/E27* UV CFL manufactured by *Camelion* with broad radiation spectrum in the UV-*A* region (315– 400 nm) was used [12–19]. For our experiments, we used 3528 UV SMD LED UVD (radiation band of (395–400) nm) manufactured by *Hyelesiontek* (Table 1) and studied the impact of the right section of this region on germinability of the seeds of Picea fennica.

For this purpose, a relevant UV irradiating set for seed treatment was developed [19–21]. The dimensions of the UV irradiator of the set (Fig.1 and Fig.2) were $(50 \times 40 \times 40)$ mm and its overall capacity was equal to about 1.6 W. For rather intensive and uniform irradiation, a module of 54 said low-output UVDs was used in it.

For measurement of irradiance on the working surface, the combined device TKA–PKM (Fig. 2) was used. With the suspension height of the irradiator of 2 cm (operating), it was equal to 1.6 W/m².

Then, provided that it is necessary to maintain the most efficient dose of UVI in the course of irradiation of seeds of different cultures, for instance, using programmable logical controllers, we have designed the UVI dose MSAC based on the *Arduino Uno* platform. The *ATmega328* microcontroller is installed on a board; its advantages are convenience of compiling a software algorithm and convenience of uploading the software in the microcontroller. The *Firmata* protocol is uploaded



Fig 2. UV irradiator and TKA-PKM

Exposure time	Dose of UV irradiation	Exposure time	Dose of UV irradiation	
min	kJ/m ²	min	kJ/m ²	
Seeds of Picea fennica, quality class 2		Seeds of Pínus sylvéstris , quality class 3		
18	11.9	18	11.9	
22	14.5	25	16.5	
26	17.2	30	19.8	

Table 2. Studied Doses of UV Irradiation
--

Table 3. Experiment Results

Number of variant	Irradiation time, min	Germinability, %	Mould, %	Did not braird, %	Increase of germinability, %		
	Seeds of Picea fennica, quality class 2						
Control	0	62	4	38	—		
2	18	86	0	14	+24		
3	22	74	6	20	+12		
4	26	80	4	16	+18		

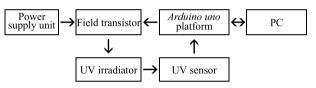


Fig 3. Structural diagram of the microprocessor system of automatic control (MSAC) of UV irradiation dose


to the latter for communication between the microcontroller and software installed on PC which (by means of USB interface) exchanges data with the Arduino Uno platform. All input data is stored in the program compiled on PC in the Processing programming environment. The PC (by means of USB interface) exchanges data with the Arduino Uno platform and controls the microcontroller [19-24].

For maintenance of the required dose of UVI, it is necessary to correct UVD operating time, by using an appropriate radiation sensor operating in the said spectral region, and by this sensor MSAC is tracking changes of irradiance (Fig. 3).

For signal amplification, field transistors are used (STP16NF06). Depending on the task transmitted by the microcontroller, the transistor controls the passing current thus activating the UV irradiator [25–27]. As a result, the seeds were irradiated by such compact UV set (Fig. 4).

3. RESULTS AND DISCUSSION

The tests of the energy-efficient compact and environment-friendly irradiating set with UV diodes were conducted in January 2017, in Udmurtia, using the seeds of Picea fennica and Pínus sylvéstris. The quantitative indicators of germination readiness and germinability of seeds were determined in accordance with GOST 13056.6-97 "Seeds of Trees and Bushes". The results are shown in Tables 2 and 3. The test has shown that UV radiation at wavelength of (395-400) nm positively affects the seeds of Picea fennica increasing its quality degree from the 2nd to the 1st, and the developed UV irradiat-



a)

Fig 4. UV irradiating set: a – the seeds are ready for irradiation; b – UV diodes are switched on, in a moment the tray will be placed into the set; c - the seeds are being irradiated

ing set is energy-efficient and environment-friendly (mercury-free).

4. CONCLUSION

The energy-efficient environment-friendly UV irradiating set with UVI dose MSAC for pre-sow-ing treatment of seeds is developed.

The most efficient dose of UVI irradiation that increases the quality degree of seeds is found.

REFERENCES

1. Krasnolutskaya M.G., Kondratieva N.P., Romanov V. Yu., Chefranova M.N., Nureeva T.V., Korepanov D.A. Bolshin R.G. Prospects of Use of Electric Technologies for Increase of Sowing Qualities of Seeds with UV Irradiation [Krasnolutskaya M.G., Kondratieva N.P., Romanov V. Yu., Chefranova M.N., Nureeva T.V., Korepanov D.A. Bolshin R.G. Perspektivy ispolzovaniia elektrotekhnologii dlia povysheniia posevnykh kachestv semian UF-izlucheniem] // Bulletin of the International Academy of Agricultural Education, 2015, Vol. 1, # 24, pp. 10–13.

2. Kondratieva N.P., Dukhtanova N.V., Krasnolutskaya M.G., Litvinova V.M., Bolshin R.G. Compact LED Ultra-Violet Irradiating Set for Pre-Sowing Treatment of Seeds of Conifers [Kondratieva N.P., Dukhtanova N.V., Krasnolutskaya M.G., Litvinova V.M., Bolshin R.G. Kompaktnaia svetodiodnaia ultrafioletovaia obluchatelnaia ustanovka dlia predposevnoi obrabotki semian khvoinykh rastenii] // Bulletin of VIESKh, 2017. – Vol. 2 (27), pp. 62–69.

3. Krasnolutskaya M.G. Kondratieva N.P., Belov V.V., Bolshin R.G. Electric Technologies and Equipment for Optimal Content of Photosynthesis-Active Radiation for Plants of Protected Ground [Krasnolutskaya M.G. Kondratieva N.P., Belov V.V., Bolshin R.G. Elektrotekhnologii i elektrooborudovanie obespechivaiushchie optimalnyi sostav fotosinteticheski aktivnoi radiatsii dlia rastenii zashchishchennogo grunta] // Bulletin of the International Academy of Agricultural Education, 2015, Vol. 1, # 25, pp. 111–114.

4. Krasnolutskaya M.G., Kondratieva N.P., Bolshin R.G. Energy-Efficient LED Irradiating Sets [Krasnolutskaya M.G., Kondratieva N.P., Bolshin R.G. Energoeffektivnye energosberegaiushchie svetodiodnye obluchatelnye ustanovki] // Bulletin of VIESKh, 2016, Vol. 3 (24), pp. 48–53.

5. Krasnolutskaya M.G. Kondratieva N.P., Kolomiets A.P., Bolshin R.G. Increase of Efficiency of LED-Based Phytosets in Protected Ground [Krasnolutskaya M.G. Kondratieva N.P., Kolomiets A.P., Bolshin R.G. Povyshenie effektivnosti svetodiodnyi fitoustanovok (LED-fitoustanovok) v zashchishchennom grunte] // Bulletin of Izhevsk State Agricultural Academy, 2016, Vol. 4 (49), pp. 59–69.

6. Sterkhova T.N., Kondratieva N.P., Kornaukhov P.D., Kondratieva M.G. Grain Separator with UV Irradiator [Sterkhova T.N., Kondratieva N.P., Kornaukhov P.D., Kondratieva M.G. Trier s UF izluchatelem] // Patent # 2589781 Russia. 2016. Bul. 10.

7. Vasenev E.A., Romanov V. Yu., Korepanov D.A., Kondratieva M.G., Nigmatullin S.I. Lifting Mechanism of the Radiation Source of the Seed Pre-Sowing Treatment Device [Vasenev E.A., Romanov V. Yu., Korepanov D.A., Kondratieva M.G., Nigmatullin S.I. Mekhanizm podieema (opuskaniia) istochnika izlucheniia ustroistva dlia predposevnoi obrabotki semian] // Patent for Utility Model # 150044 Russia. 2015. Bul. 3.

8. Kondratieva N.P., Korepanov D.A., Krasnolutskaya M.G., Bolshin R.G. Pre-Sowing Treatment of Seeds of Decorative Conifers with Ultraviolet Radiation [Kondratieva N.P., Korepanov D.A., Krasnolutskaya M.G., Bolshin R.G. Predposevnaia obrabotka semian dekorativnykh rastenii khvoinykh porod ultrafioletovym izlucheniem]// Innovations in Agriculture [Innovatsii v selskom khoziaistve], 2017, Vol. 2 (23), pp. 45–54.

9. Kondratieva N.P., Krasnolutskaya M.G., Zembekov Yu.S., Bolshin R.G. [LED UV Set for Seed Irradiation [Kondratieva N.P., Krasnolutskaya M.G., Zembekov Yu.S., Bolshin R.G Svetodiodnaia UF ustanovka dlia oblucheniia semian] // Issues of Modernisation of Production and Processing Technologies in Agriculture [Aktualnye voprosy sovershenstvovaniia tekhnologii proizvodstva i pererabotki produktsii selskogo khoziaistva], 2017, Vol. 19, pp. 269–272.

10. Dubrov A.P. Effect of Ultraviolet Radiation on Plants [Dubrov A.P. Deistvie ultrafioletovoi radiatsii na rasteniia.] – Moscow: Academy of Sciences of USSR, 1963, 124 p.

11. Rogozhin V.V. Physiological and Biochemical Mechanisms of Formation of Hypobiotic Conditions of Higher Plants [11. Rogozhin V.V. Fiziologo-biokhimicheskie mekhanizmy formirovaniia gipobioticheskikh sostoianii vysshikh rastenii / Avtoref. dis. ... d-ra biol. nauk]/ / Author's abstract of Doctor of Biological Sciences thesis. – Irkutsk, 2000, P. 59

12. Korepanov D.A., Romanov V. Yu., Loshchenov P. Yu., Bogatyryov M.D. Effect of Long-Wave UV Irradiation on Increasing of PINUS SILVESTRIS L Seeds Sowing Qualities [Korepanov D.A., Romanov V. Yu., Loshchenov P. Yu., Bogatyryov M.D. Vliianie dlinnovolnovogo UF oblucheniia na prevyshenie posevnykh kachestv semian PINUS SILVESTRIS L] // Forest Engineering Journal [Lesotekhnicheskii zhurnal], 2014. –Vol. 4, # 1(13), pp. 27–30.

13. Korepanov D.A., Romanov V. Yu., Vasenev E.A., Nigmatullin S.I. The Set for Increase of Seeds Sowing Qualities by Long-Length UV Irradiation [Korepanov D.A., Romanov V. Yu., Vasenev E.A., Nigmatullin S.I. Ustanovka dlia povysheniia posevnykh kachestv semian dlinnovolnovym UF oblucheniem // Bulletin of the Povolzhsky State Technological University. Series: Forest. Ecology. Environmental Management, 2014, Vol. 1 (21), pp. 62–68.

14. Pigalin D.I., Korepanov D.A., Goncharov E.A. Enhancement of Morphophysiological Indicators of Thúja Occidentális under UV Irradiation [Pigalin D.I., Korepanov D.A., Goncharov E.A. Uluchshenie morfofiziologicheskikh pokazatelei tui zapadnoi pod vliianiem UF oblucheniia] // The International Youth Scientific Natural and Technical Sciences Conference Young Creativity for Scientific Progress: Materials and Reports: in 3 parts, Povolzhsky State Technological University (Yoshkar-Ola), 2013.

15. Korepanov D.A., Chirkova N.M., Byvaltsev A.V., Ukraintsev V.S.] Increase of Germinability of the Seeds of Decorative Crops by UV Irradiation [Korepanov D.A., Chirkova N.M., Byvaltsev A.V., Ukraintsev V.S. Povyshenie gruntovoi vskhozhesti semian dekorativnykh rastenii UF-oblucheniem // Bulletin of the Izhevsk State Agricultural Academy, 2012, Vol. 3 (32), pp. 76–78.

16. Kondratieva N.P., Korepanov D.A., Byvaltsev A.V., Perevozchikov E.A. Ultraviolet Irradiation of the Seeds of Decorative Thúja Occidentális and Pīcea Pūngens [Kondratieva N.P., Korepanov D.A., Byvaltsev A.V., Perevozchikov E.A. Ultrafioletovoe obluchenie semian dekorativnykh rastenii tui zapadnoi i eli koliuchei] // Bulletin of the International Academy of Agricultural Education, 2011, Vol. 12. pp. 13–15.

17. Ukraintsev V.S., Korepanov D.A., Kondratieva N.P., Byvaltsev A.V. Effect of UV Irradiation on Increase of Sowing Qualities of Seeds of Conifers [Ukraintsev V.S., Korepanov D.A., Kondratieva N.P., Byvaltsev A.V. Vliianie UF oblucheniia na povyshenie posevnykh kachestv semian khvoinykh porod] // Bulletin of the Udmurtia University. Series: Biology. Earth Sciences, 2011, Vol. 1, pp. 132–137.

18. Korepanov D.A., Byvaltsev A.V., Ukraintsev V.S., Karavaev E.S. Increase of Sowing Qualities of Seeds of Conifers by Ultraviolet Irradiation [Korepanov D.A., Byvaltsev A.V., Ukraintsev V.S., Karavaev E.S. Povysheniem posevnykh kachestv semian khvoinykh porod ultrafioletovym oblucheniem] // Bulletin of the Izhevsk State Agricultural Academy, 2010, Vol. 4 (25), pp. 34–38.

19. Kondratieva N.P., Bolshin R.G., Krasnolutskaya M.G., Zembegov Yu.S. Energy-Efficient Set for UV Irradiation of Seeds before Sowing [Kondratieva N.P., Bolshin R.G., Krasnolutskaya M.G., Zembegov Yu.S. Energosberegaiushchaia ustanovka dlia UF oblucheniia semian pered posevom] / Materials of the XIII All-Russian Scientific and Technical Conference with International Participation "Problems and Prospectives of Development of Russian Light Engineering, Electric Engineering and Energy" as Part of the IV All-Russian Light Engineering Forum with International Participation // Resp. Editor O.E. Zheleznikova. – N.P. Ogaryov National State Research University of Mordovia, 2017, pp. 40–45.

20. Kondratieva N.P., Krasnolutskaya M.G., Zembekov Yu.S., Bolshin R.G. LED UV Set for Seed Irradiation [Kondratieva N.P., Krasnolutskaya M.G., Zembekov Yu.S., Bolshin R.G. Svetodiodnaia UF ustanovka dlia oblucheniia semian] // Issues of Modernisation of Production and Processing Technologies in Agriculture [Aktualnye voprosy sovershenstvovaniia tekhnologii proizvodstva i pererabotki produktsii selskogo khoziaistva]: Mosolov Readings: materials of the international scientific and practical conference, Mari State University (Yoshkar-Ola), 2017, pp. 269–271.

21. Kondratieva N.P., Bolshin R.G., Krasnolutskaya M.G., Ilyasov I.R., Zembekov Yu.S., Litvinova V.M. Development of Design Scheme and Algorithm of Operation of an Ultraviolet LED Irradiating Set [Kondratieva N.P., Bolshin R.G., Krasnolutskaya M.G., Ilyasov I.R., Zembekov Yu.S., Litvi-nova V.M Razrabotka strukturnoi skhemy i algoritma raboty ultrafioletovoi svetodiodnoi obluchatelnoi ustanovki] // Agricultural Equipment and Power Supply [Agrotekhnika i energoobespechenie], 2017, Vol. 3 (16), pp. 50–57.

22. Bolshin R.G., Ilyasov I.R., Kondratyeva N.P., Korepanov R.I., Krasnolutskaya M.G., Litvinova V.M., Filatova O.M. Development of the Microprocessor System of Dosing of Photosynthesis-Active Radiation [Bolshin R.G., Ilyasov I.R., Kondratyeva N.P., Korepanov R.I., Krasnolutskaya M.G., Litvi-nova V.M., Filatova O.M. Razrabotka mikroprotsessornoi sistemy dozirovaniia fotosinteticheski aktivnoi radiatsii] // Bulletin of NGIEI, 2017, Vol. 9 (76), pp. 46–56.

23. Krasnolutskaya M.G. Software for the System of Automatic Adjustment of Parameters of Microclimate in Premises [Krasnolutskaya M.G. Programma dlia sistemy avtomaticheskogo regulirovaniia parametrov mikroklimata v pomeshcheniiakh] / Certificate of state registration of software 2016617931 Russia, 2016.

24. Kondratieva N.P., Bolshin R.G., Krasnolutskaya M.G., Korepanov R.I., Ilyasov I.R., Litvinova V.M., Somova E.N. The Results of Experiments in Dosing of Photosynthesis-Active Radiation by means of a Microprocessor System Controlling Operation of a LED Phytoset [Kondratieva N.P., Bolshin R.G., Krasnolutskaya M.G., Korepanov R.I., Ilyasov I.R., Litvinova V.M., Somova E.N. Rezultaty opytov po dozirovaniiu fotosinteticheski aktivnoi radiatsii mikroprotsessornoi sistemoi upravliaiushchei rabotoi LED fitoustanovkami] // Bulletin of VIESKh, 2017, Vol. 3 (28), pp. 56–64.

25. Kondratieva N.P., Bolshin R.G., Krasnolutskaya M.G., Korepanov R.I., Ilyasov I.R., Baturin A.I., Litvinova V.M., Filatova O.M. Development of Microprocessor Systems of Automatic Controlling of Operation of LED Irradiating Sets [Kondratieva N.P., Bolshin R.G., Krasnolutskaya M.G., Korepanov R.I., Ilyasov I.R., Baturin A.I., Litvinova V.M., Filatova O.M. Razrabotka mikroprotsessornykh sistem avtomaticheskogo upravleniiam rabotoi svetodiodnykh obluchatelnykh ustanovok] // Bulletin of the Izhevsk State Agricultural Academy, 2017, Vol. 4 (53), pp. 72–80.

26. Kondratieva N.P., Korepanov R.I., Ilyasov I.R., Bolshin R.G., Krasnolutskaya M.G., Somova E.N., Markova M.G. Efficiency of Microprocessing System of Automatic Control of Operation of LED Irradiating Sets [Kondratieva N.P., Korepanov R.I., Ilyasov I.R., Bolshin R.G., Krasnolutskaya M.G., Somova E.N., Markova M.G. Effektivnost mikroprotsessornoi sistemy avtomaticheskogo upravleniia rabotoi svetodiodnykh obluchatelnykh ustanovok] // Agricultural Machines and Technologies [Selskokhoziaistvennye mashiny i tekhnologii]. 2018. Vol. 12. # 3. pp. 32–37.

27. Kondratieva N.P., Vladykin I.R., Baranova I.A., Yuran S.I., Baturin A.I., Bolshin R.G., Krasnolutskaya M.G. Development of the System of Automatic Control of Electric Equipment for Implementation of Energy-Efficient Technologies [Kondratieva N.P., Vladykin I.R., Baranova I.A., Yuran S.I., Baturin A.I., Bolshin R.G., Krasnolutskaya M.G. Razrabotka sistemy avtomaticheskogo upravleniia elektrooborudovaniem dlia realizatsii energosberegaiushchikh elektrotekhnologii]/ Bulletin of NGIEI. 2018. Vol. 6 (85). pp. 36–49.



Roman G. Bolshin,

Ph.D. in Technical Sciences, graduated from the Izhevsk State Agricultural Academy in 2004. Lecturer of the Non-State Educational Institution of Additional Professional Education Omega Educational and Scientific Innovative Centre (NOU DPO UNIC Omega). His research interests are agricultural lighting engineering, microprocessor control systems, information systems, electric safety



Nadezhda P. Kondratieva,

Doctor of Technical Sciences, Professor. In 1978, she graduated from Chelyabinsk Institute of Mechanisation and Electrification of Agriculture. At present, she is a head of the Automated Electric Drive Subdepartment of the Izhevsk State Agricultural Academy (IzhGSKhA); the founder of own scientific school in the field of agricultural light engineering and involved in the development of energyefficient lighting technologies for agricultural enterprises, honourable worker of higher professional education of the Russian Federation



Maria G. Krasnolutskaya,

Ph.D. In 2013, she graduated from IzhGSKhA. She is a lecturer of NOU DPO UNIC Omega. Her research interests are agricultural lighting engineering, energy-efficiency in lighting engineering